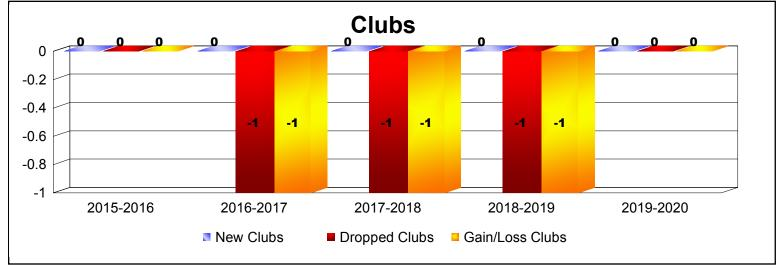
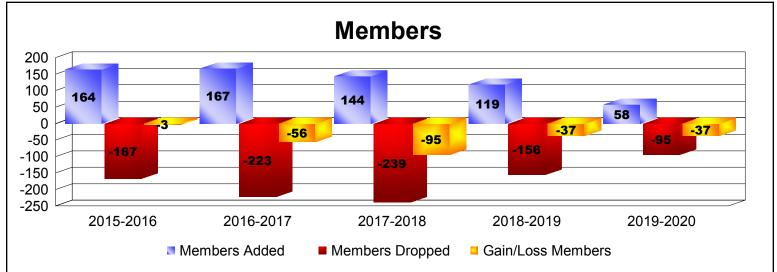
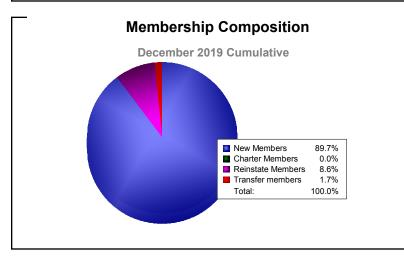
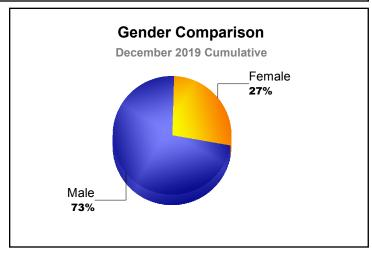
District 13 OH5 As of December 2019 Cumulative

Year	New Clubs	Dropped Clubs	Gain/ Loss Clubs	New Members	Charter Members	Reinstate Members	Transfer Members	Total Member Added	Total Members Dropped	Gain/ Loss Members
2015-2016	0	0	0	151	1	3	9	164	-167	-3
2016-2017	0	-1	-1	149	1	10	7	167	-223	-56
2017-2018	0	-1	-1	122	1	6	15	144	-239	-95
2018-2019	0	-1	-1	108	0	4	7	119	-156	-37
2019-2020	0	0	0	52	0	5	1	58	-95	-37
Average	0	-1	-1	116	1	6	8	130	-176	-46









MBR0065 Page 1 of 1 1/6/2020 4:34:43AM